



#### Panel



Andrew G. Lee, MD AMPC Member



Sharon D. Solomon, MD AMPC Member



Steven J. Gedde, MD AMPC Member



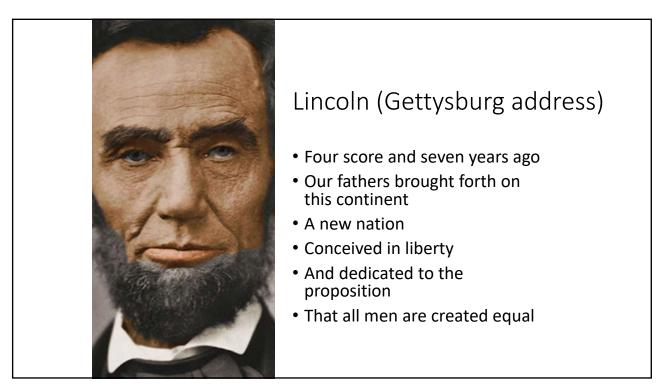
Stephen D. McLeod, MD Ophthalmology, Editor-in-Chief

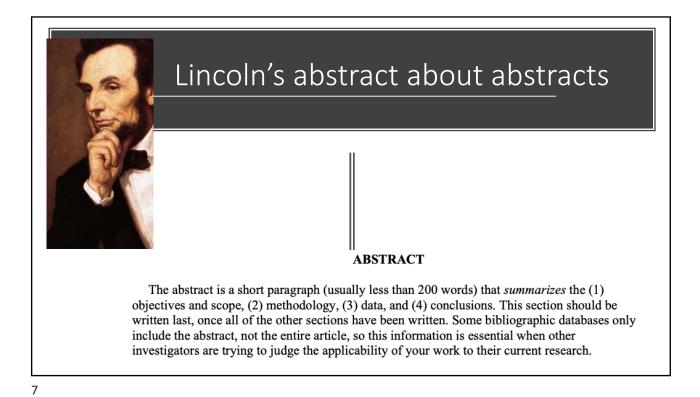


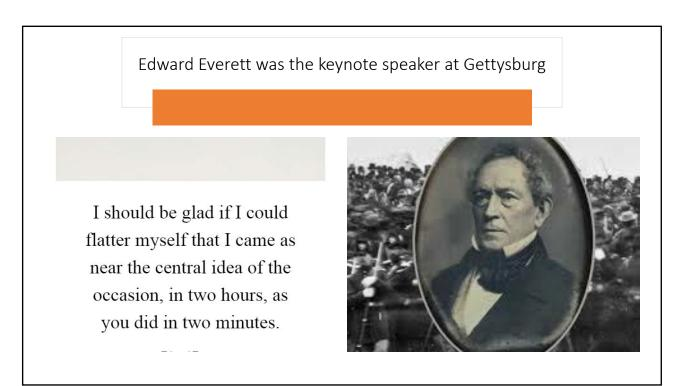
AMERICAN ACADEMY OF OPHTHALMOLOGY\*

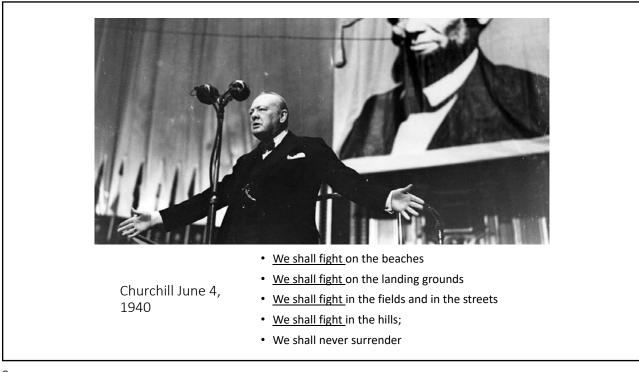


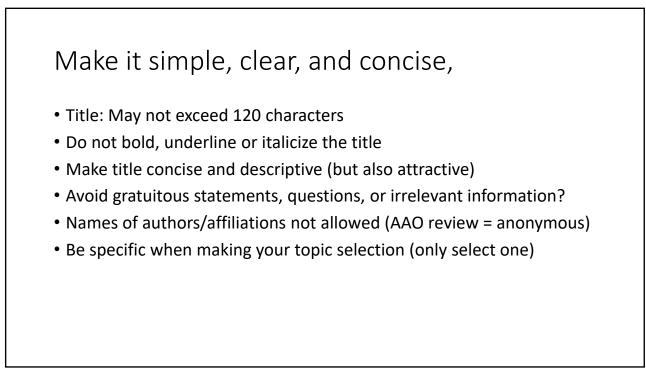
# An abstract should be concrete, not abstract





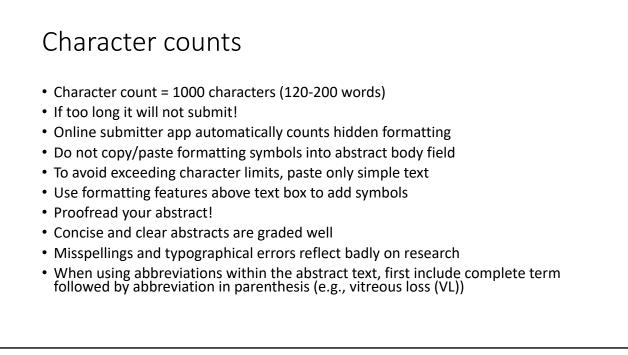






#### Abstract body

- Title should NOT be added to abstract body text (redundant)
- Use structure: Purpose, Methods, Results, Conclusion (not required for case reports)
- Include sample size, study duration and follow-up
- Describe any novel or non-standard techniques used
- Abstracts with statements such as "will be done," "will be studied," "will be underway," "will be analyzed," will not be selected
- Abstracts cannot be appended past April deadline



#### Study design, precis, and background

#### Study Design

- A list of study designs is provided by AAO
- · Animal studies tend to be rejected

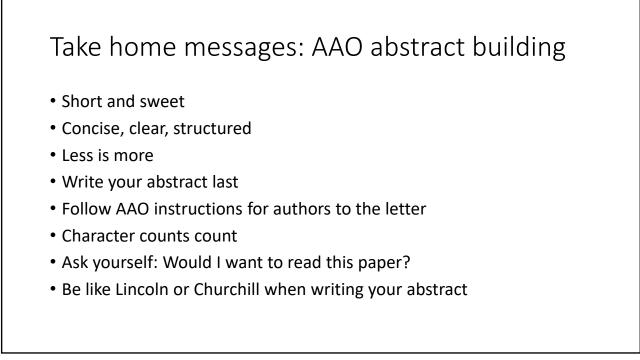
#### • Précis

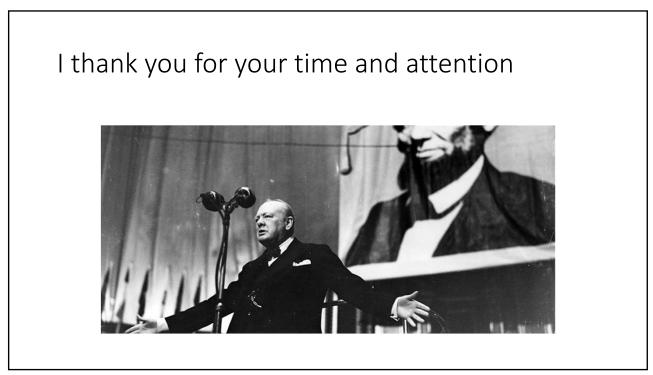
• Concise summary of abstract and should not duplicate conclusion (not published and only used internally by selection committee)

#### Background Statement

- Paper/poster: Background Statement (250 characters) required
- · Opportunity to relay additional information to selection committee
- Should not be an exact duplication of abstract text
- Succinct statement explaining background (Why this study was undertaken)









AMERICAN ACADEMY \*\* OF OPHTHALMOLOGY Protecting Sight, Empowering Lives.

#### How to Write a Winning Course Proposal

Sharon D. Solomon, MD Wilmer Eye Institute, Johns Hopkins

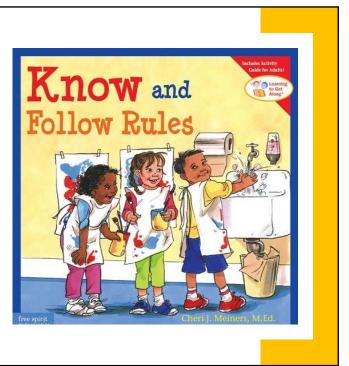




## Know and Follow the Rules

- Title ≤ 120 characters
- · Maximum of 5 instructors
- · Minimum of 4 confirmed panelists
- · List instructors in presentation order

• Senior instructor needs to provide Academy with accurate contact information for all co-instructors




19

# Know and Follow the Rules

Provide a two-part structure abstract describing the synopsis and objective(s) of the course.

•Course synopsis describes the material to be presented in the course.

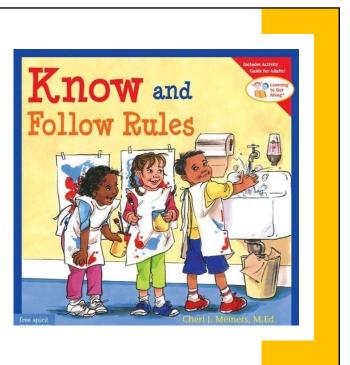
•Course objectives define the specific measurable outcomes expected for the attendee and should complete the sentence, "At the conclusion of this course, the attendee will be able to..."



## Know and Follow the Rules

• Do not use proprietary names alone in the title or the body of the abstract.

• If necessary, you may include a proprietary name in parentheses directly after the generic name on first use in the body of the abstract.



21


## Know and Follow the Rules

• The abstract may not exceed 1000 characters (approximately 100 words with spaces).

• A course outline must be submitted for ALL course submissions, regardless of whether or not the course has been presented before.

•The outline must present a moderate amount of detail about the main points of the course~one page per course hour.

•If there are section titles by presenter, include the section titles in the outline.



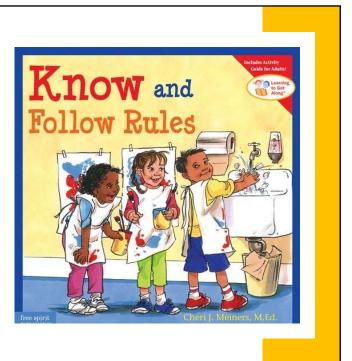
## Know and Follow the Rules

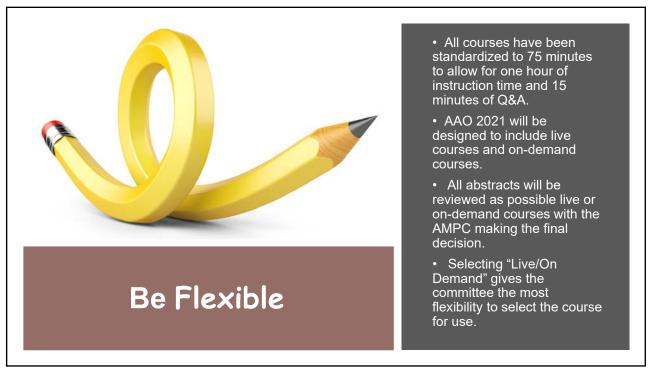
• Provide a succinct statement explaining why this course should be included at the Academy's annual meeting

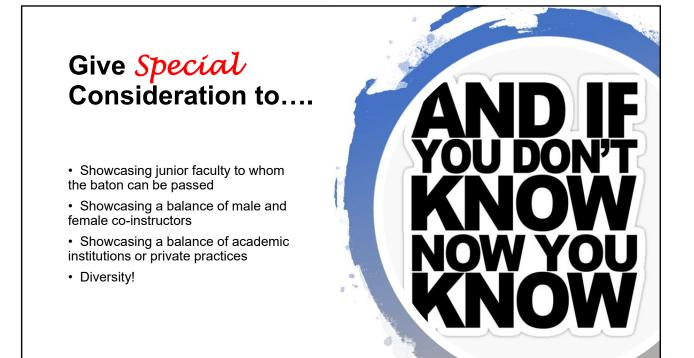
• What clinical or patient need is being fulfilled?

• Can use up to 250 characters~40 words with spaces

• Can also submit a background statement-opportunity to provide additional information to the Annual Meeting Program Committee (AMPC) on the clinical relevance of the course









## HOW TO MAKE A GREAT POSTER AND GIVE A GREAT 7-MINUTE TALK

Steven J. Gedde, M.D. Bascom Palmer Eye Institute

**Financial Disclosure** 


I have no financial interests or relationships to disclose

Acceptance Rate						
Year	Abstracts Submitted	Papers	Posters			
2016	1780	107 (6%)	537 (30%)			
2017	1483	100 (7%)	532 (36%)			
2018	1760	102 (6%)	567 (32%)			
2019	1961	87 (4%)	545 (28%)			
2020	1882	67 (4%)	523 (28%)			



#### Content

- Title slide
- Financial Disclosure
- Introduction
- Methods
- Results
- Discussion
- References



#### **Title Slide**

- List title and authors
- May include institutional affiliation, but not required
- Author listed first is presenting author and controls content of presentation



#### **Financial Disclosure**

- Presenters must include a financial disclosure as the first slide
- Disclose all financial relationships from the past 12 months
- "I have no financial interests or relationships to disclose" if nothing to disclose
- Presenters must verbally state all financial interests that specifically pertain to the presentation

<b>Financial Dis</b>	closure
----------------------	---------

Category	Code	Description
Consultant/Advisor	С	Consultant fee, paid advisory boards or fees for attending a meeting
Employee	E	Employed by or received a W2 from a commercial company
Lecture Fees	L	Lecture fees or honoraria, travel fees or reimbursements when speaking at the invitation of a commercial company
Equity Owner	о	Equity ownership/stock options in publicly or privately traded firms, excluding mutual funds
Patents/Royalty	Р	Patents and/or royalties for intellectual property
Grant Support	s	Grant support or other financial support to the investigator from all sources, including research support from government agencies (e.g., NIH), foundations, device manufacturers, and/or pharmaceutical companies

### Introduction

- Concise description of the condition or clinical problem addressed by the study
- Brief review of pertinent literature
- Include objective of study

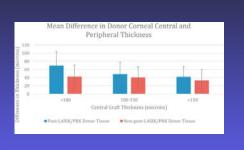


### **Methods**

- Identify study design
- Indicate number of persons or eyes studied
- Provide inclusion/exclusion criteria
- Describe therapeutic interventions
- Define primary and secondary outcome measures
- Indicate how outcome assessments were made
- Provide follow-up schedule

#### Results

- Describe outcomes and measurements
- Use tables and figures
- Present summary data with appropriate statistics (confidence intervals, exact p-values)



PARAMETERS	SHORT EVE.	MEDIUMEYE	LONG EYE
Daal-optic eye system power matrix	(0.0012 07.636)	(6.9187 -67.368 (6.9612 6.72711)	(0.0607 - 10.129 (0.0051 - 0.73462)
First focal point (I' <sub>1</sub> )	-12.76	-14.008	-16.682
Second focal point (F2)	21.065	21,937	23.83
First principal point (P1)	1.597	1.244	0.521
Second principal point (P'-)	1.900	1.561	0.847
First nodal point (N.)	6.422	6.368	6.301
Second nodal point (N'.)	6.725	6.685	6.627
First fiscal length (EFL.)	14.36	15.25	17.203
Second focal length (EFL_)	19.185	20.376	22.984
Image distance from second principal point	20.30	21.69	24.65
Image vergence in diopters	65.811	61.60	54.19
Object distance from liest principal point	-261.47	-251.87	-253.97
Image vergence in diopters	3.824	3.97	3,94
Magnification (Mastern)	-0.05811	-0.06445	-0.07266

37

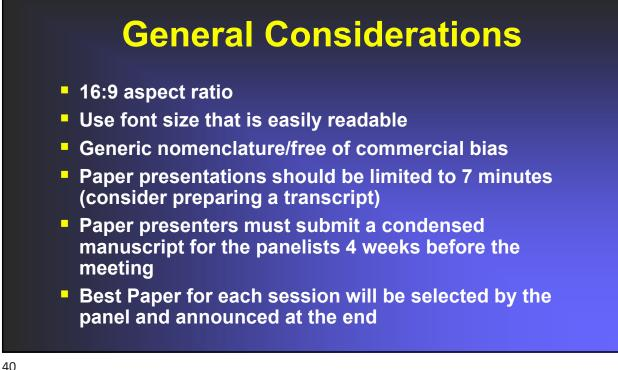
#### Discussion

- Summarize and interpret important study findings
- Compare and contrast study results with other investigations
- Discuss applicability and relevance to clinical practice
- Identify study limitations and/or inherent biases

#### References

- List references cited in presentation
- Use standard format

	>
ŧ	




# Poster Presentations

## **General Considerations**

- Electronic poster is submitted prior to meeting (no physical posters)
- Slides with option to add audio
- No embedded videos
- 6-8 content slides excluding title, disclosure, and reference slides
- 4 minutes total narrative time

#### Content

- Title slide
- Financial Disclosure
- Background/Objective
- Methods
- Results
- Conclusion
- References



43


### Design

- Eye-catching, attractive, concise, organized
- Template available (categories, minimum font size)
- 16:9 aspect ratio
- Arrange text and graphics in a logical flow of information
- Use bullets or bold print for emphasis
- Content should educate without presenter available to explain
- Generally desirable to have less text and more images
- Generic nomenclature/free of commercial bias
- 3-4 references is standard

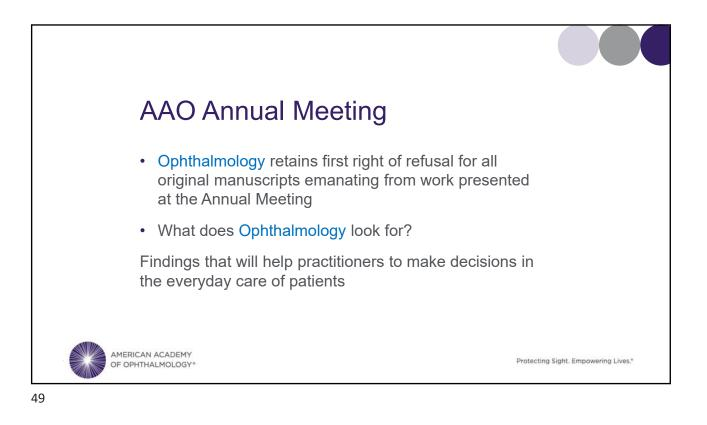
#### **Additional Formats**

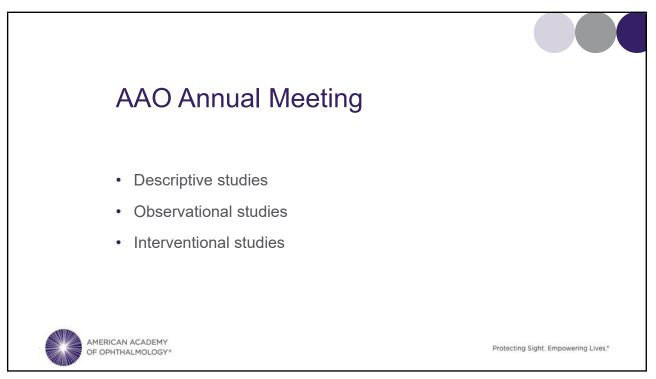
- Poster Theater
  - Concise presentation is given using electronic poster
  - Short, moderated Q&A follows each speaker
- Poster Discussion
  - Unmoderated 30-minute session containing 4 poster authors who function as a panel
  - Presentation of poster is limited to 4 minutes followed by discussion with panel
  - Posters grouped based on topic area



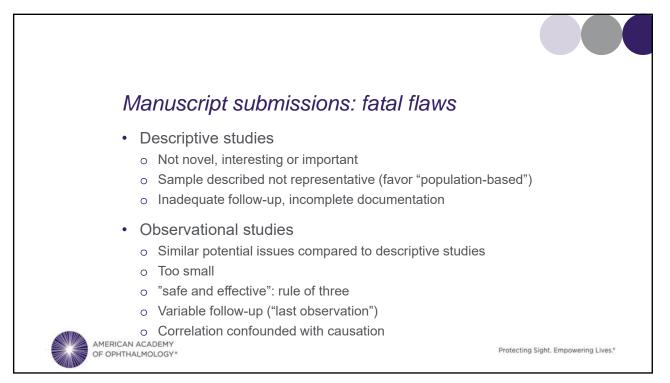


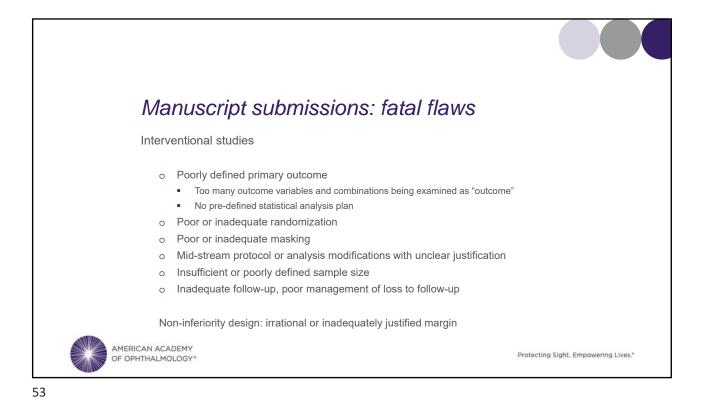


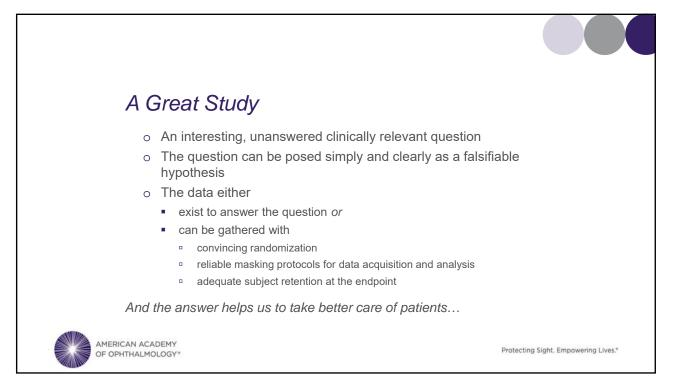















#### AMERICAN ACADEMY OF OPHTHALMOLOGY®

Protecting Sight. Empowering Lives.